

KA337 / LM337 3-Terminal 1.5 A Negative Adjustable Regulator

Features


FAIRCHILD

SEMICONDUCTOR

- Output-Current in Excess of 1.5 A
- Output-Adjustable Between -1.25 V and -37 V
- Internal Thermal Overload Protection
- Internal Short-Circuit Current Limiting
- Output-Transistor Safe Area Compensation
- Floating Operation for High-Voltage Applications
- Standard 3-Pin TO-220 Package

Description

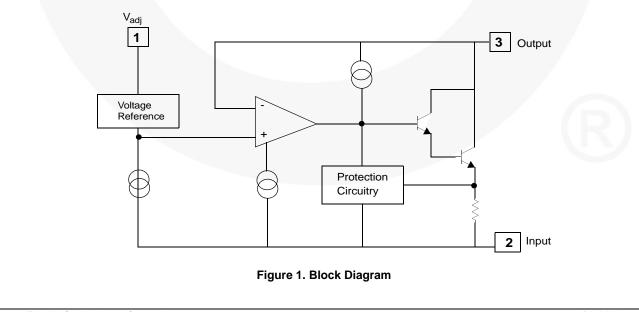
The KA337 / LM337 are 3-terminal negative adjustable regulators. They supply in excess of 1.5 A over an output voltage range of -1.25 V to -37 V. These regulators require only two external resistors to set the output voltage and employ current limiting, thermal overload protection, and safe area compensation.



Ordering Information

Product Number	Package	Packing Method	Operating Temperature		
KA337TU	TO-220 (Dual Gauge)	Rail	0°C to +125°C		
LM337T	TO-220 (Single Gauge)	Nali	0 0 10 +125 0		

Block Diagram



Absolute Maximum Ratings

Stresses exceeding the absolute maximum ratings may damage the device. The device may not function or be operable above the recommended operating conditions and stressing the parts to these levels is not recommended. In addition, extended exposure to stresses above the recommended operating conditions may affect device reliability. The absolute maximum ratings are stress ratings only. Values are at $T_A = 25^{\circ}C$ unless otherwise noted.

Symbol	Parameter	Value	Unit
IV _I - V _O I	Input-Output Voltage Differential	40	V
PD	Power Dissipation	Internally Limited	W
R _{θJC}	Thermal Resistance, Junction to Case	4	°C/W
T _{OPR}	Operating Temperature Range	0 to +125	°C
T _{STG}	Storage Temperature Range	-65 to +125	°C

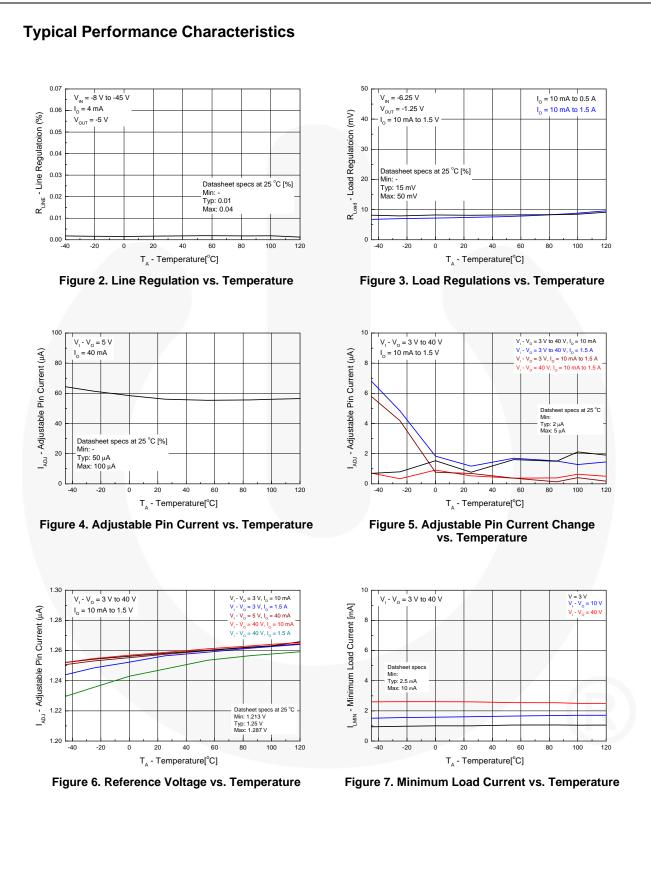
Electrical Characteristics

 $V_I - V_O = 5 \text{ V}, \text{ I}_O = 40 \text{ mA}, 0^{\circ}\text{C} \le \text{T}_J \le +125^{\circ}\text{C}, \text{ P}_{DMAX} = 20 \text{ W}; \text{ unless otherwise specified}.$

Symbol	Parameter	Conditions	Min.	Тур.	Max.	Unit
R _{line}	Line Regulation ⁽¹⁾	$T_A = +25^{\circ}C,$ 3 V \leq I V ₁ - V ₀ I \leq 40 V		0.01	0.04	%/ V
		$3 \text{ V} \le 1 \text{ V}_1 - \text{V}_0 1 \le 40 \text{ V}$		0.02	0.07	
R _{load}	Load Regulation ⁽¹⁾	$T_A = +25^{\circ}C,$ 10 mA $\leq I_O \leq 0.5$ A		15	50	mV
	Ĵ.	$10 \text{ mA} \le I_O \le 1.5 \text{ A}$		15	150	
I _{ADJ}	Adjustable Pin Current			50	100	μΑ
ΔI_{ADJ}	Adjustable Pin Current Change	$ \begin{array}{l} {T}_{A} = +25^{\circ}C, \\ {10} \; mA \leq I_{O} \leq 1.5 \; A, \\ {3} \; V \leq I \; V_{I} \cdot V_{O} \; I \leq 40 \; V \end{array} $		2	5	μA
V _{REF} R		T _A =+25°C	-1.213	-1.250	-1.287	V
	Reference Voltage	$3 V \le I V_I - V_O I \le 40 V,$ 10 mA $\le I_O \le 1.5 A$	-1.200	-1.250	-1.300	
STT	Temperature Stability	$0^{\circ}C \le T_j \le +125^{\circ}C$		0.6		%
	Minimum Load Current to Maintain	$3 \text{ V} \le 1 \text{ V}_1 - \text{ V}_0 1 \le 40 \text{ V}$		2.5	10.0	mA
	Regulation	$3 V \le I V_I - V_O I \le 10 V$		1.5	6.0	
e _N	RMS Noise, % of V _{OUT}	$T_A =+25^{\circ}C$, 10 Hz $\leq f \leq 10$ kHz		0.003		%
RR	Pipple Poinction Potio	V _O = -10 V, f = 120 Hz		60		dB
	Ripple Rejection Ratio	$C_{ADJ} = 10 \ \mu F^{(2)}$	66	77		
ST	Long-Term Stability	T _J = 125°C, 1000 Hours		0.3	1.0	%

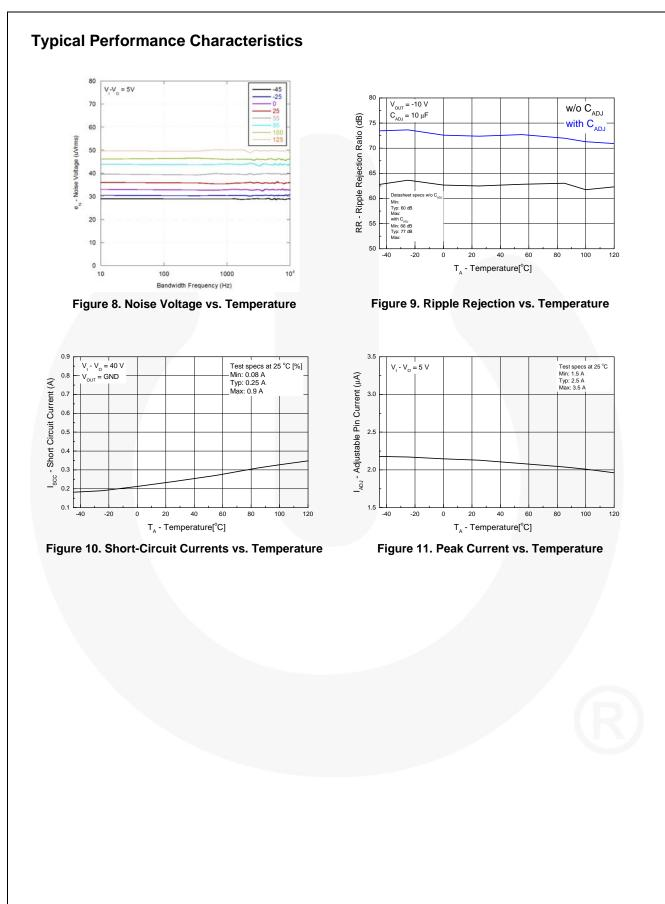
Notes:

Load and line regulation are specified at constant junction temperature. Change in V_O due to heating effects must be taken into account separately. Pulse testing with low duty is used.
C_{ADJ}, when used, is connected between the adjustment pin and ground.



© 2011 Fairchild Semiconductor Corporation KA337 / LM337 Rev. 1.1.0

KA337 / LM337 — 3-Terminal 1.5 A Negative Adjustable Regulator



KA337 / LM337 — 3-Terminal 1.5 A Negative Adjustable Regulator

Typical Application

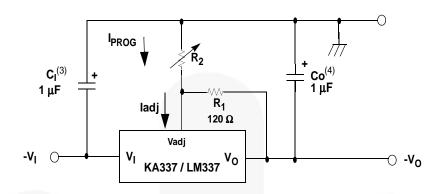
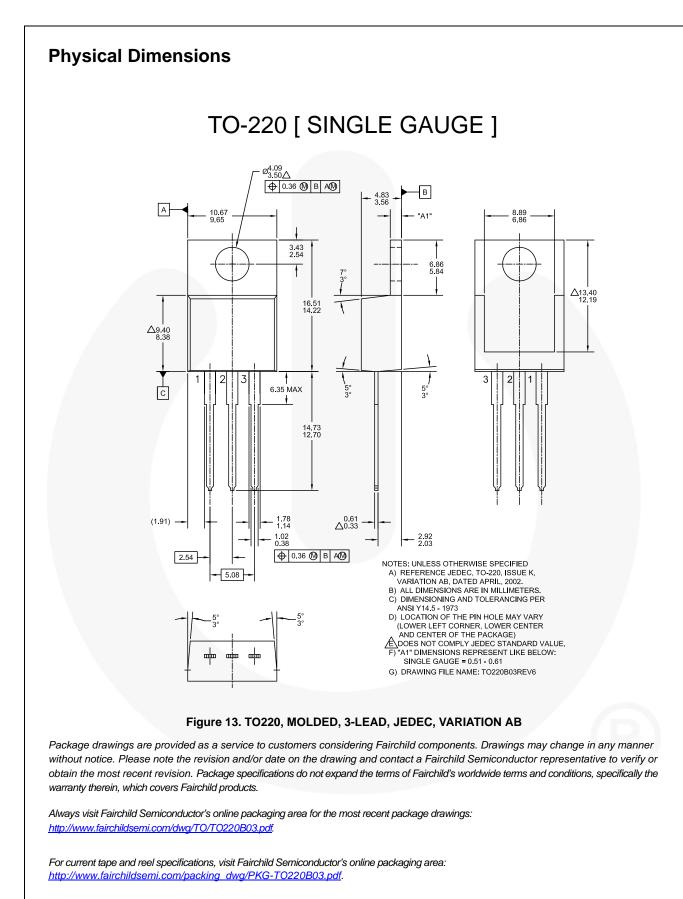
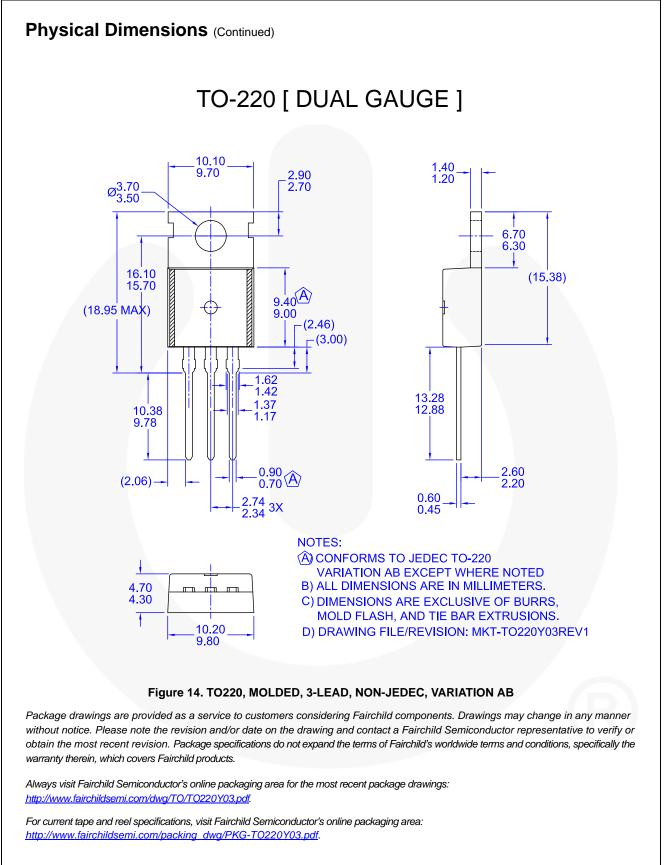


Figure 12. Typical Application

Notes:

- 3. C_1 is required if regulator is located more then 4 inches from power supply filter.
- $1.0 \ \mu F$ solid tantalum or $10 \ \mu F$ aluminum electrolytic is recommended.
- 4. C_O is necessary for stability. 1.0 μ F solid tantalum or 10 μ F aluminum electrolytic is recommended. V_O = -1.25 V (1 + R₂ / R₁).





FAIRCHILD

SEMICONDUCTOR*

TRADEMARKS

The following includes registered and unregistered trademarks and service marks, owned by Fairchild Semiconductor and/or its global subsidiaries, and is not intended to be an exhaustive list of all such trademarks.

2Cool™ AccuPower™ AX-CAP®, BitSiC™ Build it Now™ CorePLUS™ CorePOWER™ **CROSSVOLT™** CTL™ Current Transfer Logic™ DEUXPEED® Dual Cool™ EcoSPARK[®] EfficientMax™ ESBC™ R F Fairchild® Fairchild Semiconductor® FACT Quiet Series™ FACT FAST® FastvCore™

FPS™ F-PFS™ **FRFET**® Global Power ResourceSM GreenBridge™ Green FPS™ Green FPS™ e-Series™ Gmax™ GTO™ IntelliMAX™ ISOPLANAR™ Making Small Speakers Sound Louder and Better MegaBuck™ MICROCOUPLER™ MicroFET™ MicroPak™ MicroPak2™ MillerDrive™ MotionMax™ mWSaver™ OptoHiT™ **OPTOLOGIC[®] OPTOPLANAR[®]**

PowerTrench[®] PowerXS™ Programmable Active Droop™ **QFET** QS™ Quiet Series™ RapidConfigure™ Saving our world, 1mW/W/kW at a time™ SignalWise™ SmartMax™ SMART START™ Solutions for Your Success™ SPM[®] STEAL TH™ SuperFET[®] SuperSOT™-3 SuperSOT™-6 SuperSOT™-8 SupreMOS[®] SyncFET™

TinyBoost™ TinyBuck™ TinyCalc™ TinyLogic[®] TINYOPTO™

TinyPower™

TinyPWM™

Sync-Lock™

TinyWire™ TranSiC™ TriFault Detect™ TRUECURRENT®* µSerDes™

UHC[®] Ultra FRFET™ UniFET™ VCX™ VisualMax™ VoltagePlus™ XS™

* Trademarks of System General Corporation, used under license by Fairchild Semiconductor.

DISCLAIMER

FETBench™

FAIRCHILD SEMICONDUCTOR RESERVES THE RIGHT TO MAKE CHANGES WITHOUT FURTHER NOTICE TO ANY PRODUCTS HEREIN TO IMPROVE RELIABILITY, FUNCTION, OR DESIGN. FAIRCHILD DOES NOT ASSUME ANY LIABILITY ARISING OUT OF THE APPLICATION OR USE OF ANY PRODUCT OR CIRCUIT DESCRIBED HEREIN; NEITHER DOES IT CONVEY ANY LICENSE UNDER ITS PATENT RIGHTS, NOR THE RIGHTS OF OTHERS. THESE SPECIFICATIONS DO NOT EXPAND THE TERMS OF FAIRCHILD'S WORLDWIDE TERMS AND CONDITIONS, SPECIFICALLY THE WARRANTY THEREIN, WHICH COVERS THESE PRODUCTS.

LIFE SUPPORT POLICY

FAIRCHILD'S PRODUCTS ARE NOT AUTHORIZED FOR USE AS CRITICAL COMPONENTS IN LIFE SUPPORT DEVICES OR SYSTEMS WITHOUT THE EXPRESS WRITTEN APPROVAL OF FAIRCHILD SEMICONDUCTOR CORPORATION.

As used herein:

- Life support devices or systems are devices or systems which, (a) are intended for surgical implant into the body or (b) support or sustain life, and (c) whose failure to perform when properly used in accordance with instructions for use provided in the labeling, can be reasonably expected to result in a significant injury of the user.
- A critical component in any component of a life support, device, or system whose failure to perform can be reasonably expected to cause the failure of the life support device or system, or to affect its safety or effectiveness.

ANTI-COUNTERFEITING POLICY

Fairchild Semiconductor Corporation's Anti-Counterfeiting Policy. Fairchild's Anti-Counterfeiting Policy is also stated on our external website, www.fairchildsemi.com, under Sales Support.

Counterfeiting of semiconductor parts is a growing problem in the industry. All manufacturers of semiconductor products are experiencing counterfeiting of their parts. Customers who inadvertently purchase counterfeit parts experience many problems such as loss of brand reputation, substandard performance, failed applications, and increased cost of production and manufacturing delays. Fairchild is taking strong measures to protect ourselves and our customers from the proliferation of counterfeit parts. Fairchild strongly encourages customers to purchase Fairchild parts either directly from Fairchild or from Authorized Fairchild Distributors who are listed by country on our web page cited above. Products customers by either from Fairchild directly or from Authorized Fairchild Distributors are genuine parts, have full traceability, meet Fairchild's quality standards for handling and storage and provide access to Fairchild's full range of up-to-date technical and product information. Fairchild and our Authorized Distributors will stand behind all warranties and will appropriately address any warranty issues that may arise. Fairchild will not provide any warranty coverage or other assistance for parts bought from Unauthorized Sources. Fairchild is committed to combat this global problem and encourage our customers to by buying direct or from authorized distributors.

PRODUCT STATUS DEFINITIONS

Datasheet Identification	Product Status	Definition
Advance Information	Formative / In Design	Datasheet contains the design specifications for product development. Specifications may change in any manner without notice.
Preliminary	First Production	Datasheet contains preliminary data; supplementary data will be published at a later date. Fairchild Semiconductor reserves the right to make changes at any time without notice to improve design.
No Identification Needed	Full Production	Datasheet contains final specifications. Fairchild Semiconductor reserves the right to make changes at any time without notice to improve the design.
Obsolete	Not In Production	Datasheet contains specifications on a product that is discontinued by Fairchild Semiconductor. The datasheet is for reference information only.
		Rev. 164